


Eliminate the risk of providing your own HVAC system for a specialty environment with a pre-engineered, pre-packaged Wine Guardian Pro system.









Ducted Systems

Pre-engineered for specialty environments and hotspots such as

- Fur storage
- Wine Cellars
- Cigar storage
- Instrument Storage
- Art storage
- Server rooms









Self-Contained Ducted System

Wine Guardian Pro Ducted Systems are the most versatile specialty cooling systems on the market for customers who expect the most advanced technology in a specialty cooling unit. Applications include wine cellars, art or document preservation, instrument or fur storage, computer closets, niche environments, and more; these units can be used in nearly any application.

All Inclusive

- 3,760 to 15,680 BTU/H cooling capacities
- 24-volt electronics for use with today's smart thermostats and building management systems
- Enhanced refrigeration controls
- Duct collar connections
- Low ambient protection
- High ambient protection (on limited models)

Durable

- Aluminum body and **all-aluminum** evaporator coils (fins & tubes) are corrosion-resistant
- Standard high static pressure fan for extended lengths of ductwork
- Completely serviceable in the field

- Utility piping in one easily accessible location
- Multiple evaporator and condenser outlet locations (Any of three sides)

Flexible

- Easily mountable in floor, ceiling, or wall applica-
- Duct collars on supply & return and intake & exhaust

Unique Options

- Bolt-on humidifier
- Electric heat
- Water-cooled or air-cooled





System Specifications (BTUH)*

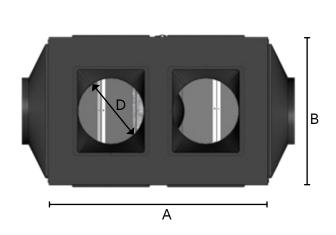
Model	Wine Cellars (55°F/57%)	ASHRAE (80°F/50%)	Heat (kW)	Voltage (Hz)
<u>DP25</u>	3,760	4,425	1.0	115
<u>DP50</u>	6,320	7,835	1.0	115
<u>DP88</u>	9,600	11,300	2.0	230
<u>DP200</u>	15,680	20,500	2.0	230

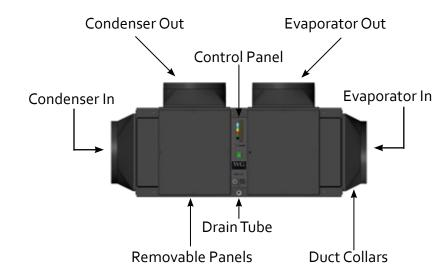
^{*} See detailed specifications for complete product performance specifications, above table to be used as a guide only, based on 90°F condenser inlet conditions and maximum evaporator airflow at 0.0" esp.

Maximum advisable operating conditions are ASHRAE rating conditions of 80/50% indoor at 95°F outdoor.

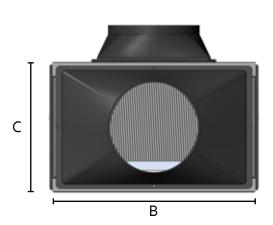


Dimensions









System Specifications*

Model	А	В	С	D	Weight
<u>DP25</u>	33	14	14	8	80
<u>DP50</u>	33	22	14	10	125
<u>DP88</u>	33	22	14	10	130
<u>DP200</u>	50	22	18	12	200

Note: Length, Width and Height in inches (in.); Weight in pounds (lbs.)

Rev 1/20

^{*}Specifications subject to change